

Master Planned Communities: Solving the Housing Equation

JEREMY SHARPE

DR. MINJEE KIM

CARL PERRONE

GREG VOGEL

MODERATOR

MARCH 29, 2023






Figure 1. Surveyed Communities, by State	
State	Communities surveyed
Florida	8
Texas	6
Arizona	3
North Carolina	3
California	2
Georgia	2
Colorado	1
Nevada	1
Oregon	1
South Carolina	1
Washington	1
Total	29

- Survey of 29 exemplary masterplanned communities
- Identified 7 planning principles for creating diverse and inclusive communities










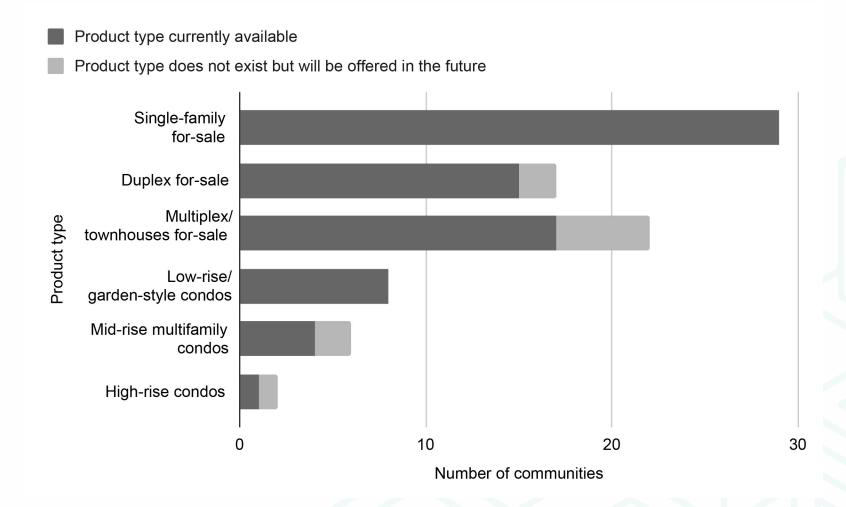








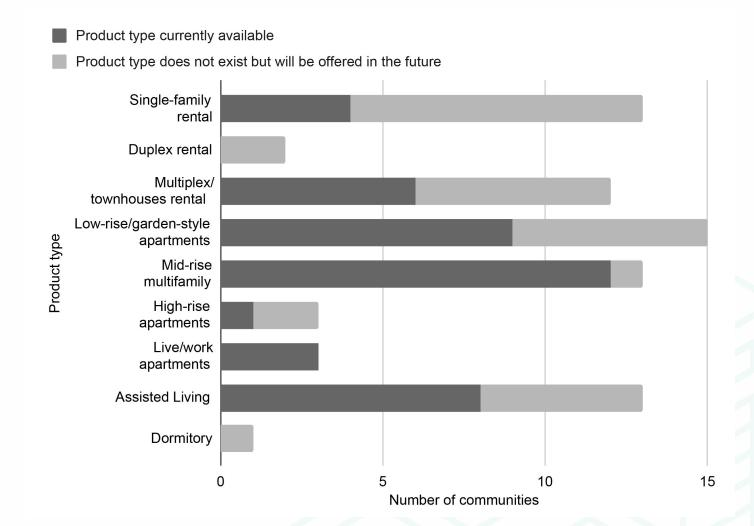




For-sale product diversity of the surveyed communities



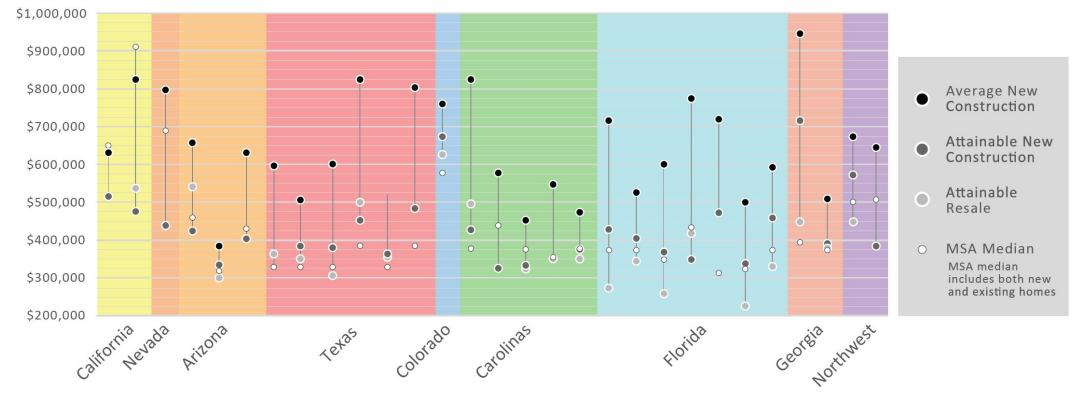




Rental product diversity of the surveyed communities



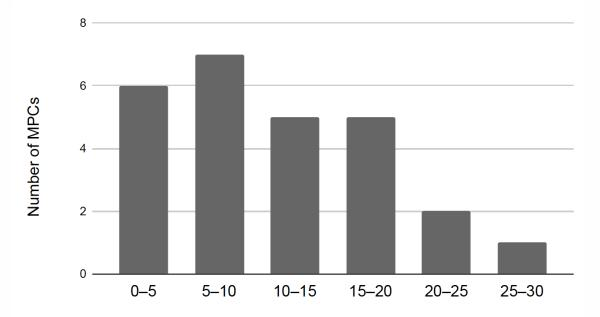




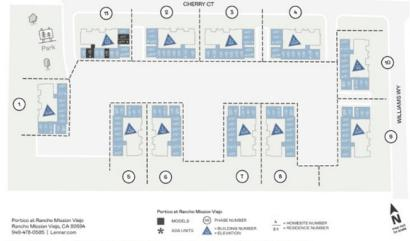
Ranges of home prices in surveyed communities, sorted by state







Densities of the highest density neighborhoods (in dwelling units/acre)



Portico at Rancho Mission Viejo site plan. (Lennar)



Portico at Rancho Mission Viejo. (Rancho Mission Viejo)





Examples of home product types for varying density levels





Master Planned Communities: Solving the Housing Equation

JEREMY SHARPE

DR. MINJEE KIM

CARL PERRONE

GREG VOGEL

MODERATOR

MARCH 29, 2023